

PYROLINE® Rapid PLM

Metal fire protection duct with ETA certification






100% fire protection. 0% stress.

PYROLINE® Rapid PLM: Safe, simple and aesthetic

Saving human lives and, at the same time, reducing damage to a building or its contents to a minimum: During a fire, these top priorities can now be implemented considerably more easily with the new generation of the PYROLINE® Rapid PLM fire protection duct series from OBO. The duct series combines the properties of a safe and classified fire duct with those of standard electrical installation duct. This prevents the spread of fire through the electrical installation and offers flexible and discreet solutions, which stand out both in new buildings and during modernisation projects.




Well thought-out protection, implemented elegantly

PYROLINE® Rapid PLM is a closed system made from sheet steel with a profiled cover-locking contour and an intumescent fire protection fabric in the interior, which foams up in the event of fire and encapsulates the fire loads of the combustible cable insulation. It can be installed directly on the wall or the ceiling, as well as suspended on different mounting systems.

On the outside, the PYROLINE® Rapid PLM fire protection duct cannot be distinguished from an electrical installation duct after installation has been completed. This is facilitated by patented, internal connection and sealing technology. The innovative internal connector set connects and closes the fire protection duct system in such a way that it is smoke gas-tight.



Innovative, flexible, safe!



This is how fire protection should look

The PYROLINE® Rapid PLM fire protection duct ensures flexible and aesthetic mounting: Besides the standard mounting type with an offset between the joint of the duct trough and the joint of the duct cover, the connection technology also means that mounting is possible in a room corner or with no spacing between two ducts. The connector sets are designed to be used without tools, meaning that they do not require any additional screws or fastenings in the substrate.

Ensures safety everywhere

With a wide portfolio of components and the matching accessories, a suitable solution can be developed from the PYROLINE® Rapid PLM system for almost any situation. The perfect symbiosis of simple handling, high-quality appearance and certified safety ensure that fire protection can be implemented considerably more simply, economically and aesthetically.

You can find out more about the benefits of PYROLINE® Rapid PLM on the following pages. We have compiled information on the proof of suitability for you on Page 10.

Overview of the installation principle



Direct wall mounting



Suspended mounting on mounting system



Direct wall mounting with flat angle



Suspended mounting with flat angle



Room corner mounting



You can find all the component parts of the system in the product information, from page 12 onwards.

Uniquely simple to handle.



Quick and flexible thanks to patented connection technology

The core of the PYROLINE® Rapid PLM fire protection system is a cable trough with profiled cover closure contour and a matching duct cover. During installation, the duct is fastened to the wall or mounting system, filled and then closed with the cover. Here, the system uses inner connectors, in order to combine the individual duct segments and to seal them. This opens a wide range of benefits for the installation.

A real plus: Internal connectors



Toolless connection



Central alignment using notches



Clicking-in of the floor plate




Cover support at joints



Joint offset for more stability



Installation procedures without outside influences



Locking cover


Remains stable without screwing, thanks to the closing contour (simple retroassignment).

Factory-made fittings



Simple change of direction for all mounting types

Four dimensions



40 x 40



40 x 100



80 x 100



120 x 200

Uncompromisingly good.



Safety that fits the architecture

PYROLINE® Rapid PLM harmonises visual and technical requirements perfectly: From the outside, it looks like a simple, yet high-quality cable duct. Thanks to its discreet design, it is also suitable for areas of use with high aesthetic requirements. At the same time, the long-term European classification according to EN 13501-2 ensures that fire protection can now be viewed with new eyes.

Simply good design

- · Modern, consistently discreet line guidance
- Jointless, flush mounting up to the room corners
- In strip galvanised sheet steel and powdercoated in pure white RAL 9010
- Completely invisible connection technology thanks to base perforation and internal connectors

Uniquely intelligent safety

- Can be used throughout Europe due to the EN classification
- Reliable sealing through internal connectors
- Simple equipotential bonding using a flat connector
- Patented simple connector for reliable installation results



Pressure clip for safe cable routing



Equipotential bonding between segments



Version with RAL 9010 powder coating



Strip-galvanised sheet steel version



Sealing through internal connectors

Good to know: Basic information, fire protection ducts.

Protection functions

If there is a fire, then the fire protection ducts make a contribution to the usability of the escape routes, for example by protecting them against possible fires of the electrical cables, thus preventing the spread of fire. In particular, they fulfil two functions:

- Fire protection ducts are used wherever the environment must be protected against the impacts of cable fires. They encapsulate the fire load, meaning that, in the event of a cable fire, fire and smoke cannot escape from the ducts.
- In addition, it ensures that the cables located in the fire protection duct are not a part of the fire.



EU-wide approval

Fire protection ducts must fulfil certain requirements for them to be used in buildings. They are construction products according to the European Construction Products Regulation CPR (EU No. 205/2011) and thus carry the CE mark. This means that they can be used in all the countries of the EU.

Testing according to EN 1366-5

On their own, the individual construction products do not fulfil construction law requirements regarding fire protection. Only the combination of the individual construction products, consisting of fittings and duct sections, create a fire-resistant installation duct, which can be fastened on classified walls, ceilings or on mounting systems.

The installation duct is tested according to EN 1366-5, where the fire protection properties where a room ends, and heat insulation during a fire, are determined. This ensures that combustible substances cannot ignite on the surfaces of the installation duct.

Classifications

During a fire test according to EN 1366-5, a cable fire in the interior of the duct is simulated. The ducts are filled with cables. The cable exits are also tested. This determines whether fire and smoke can escape from the duct and whether the duct surfaces outside the testing furnaces heat up to an unpermitted level.

Then the fire resistance of the installation is classified according to EN 13501-2. This in turn produces the classifications given alongside, for example.

E120 ($h_0 i \leftrightarrow o$) / El 90 ($h_0 i \leftrightarrow o$)

The abbreviations stand for the following properties:

E Integrity (Etanchéité)

I Heat insulation

30-120 Time in minutes of the achieved class

h Horizontal arrangement (includes vertical arrangements within fire sections without ceiling penetrations)

Direction of the fire impact, here from inside to outside and from outside to inside



PYROLINE Rapid PLM metal duct, duct width 40 mm, duct height 44 mm

Installation duct with PYROLINE® Rapid PLM fire protection mesh, duct height 44 mm

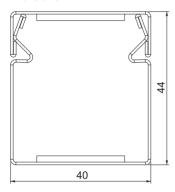




		Dim.	Dim.	Dim.			
		В	Н	L	Pack	Weight	
Туре	Colour	mm	mm	mm	m	kg/100 m	Item no.
PLM D 0404 FS	-	40	44	2000	2	143.000	7218000
PLM D 0404 RW	Pure white	40	44	2000	2	143.000	7218002

Metal installation duct with intumescent fire protection mesh for fireproof routing of cables. Classified as an installation duct El30, El60 and El90 according to EN 13501-2, tested according to EN 1366-5. The duct prevents the fire spread for the classified period of time, offering protection against the effects of a cable fire. Suitable for direct wall and ceiling mounting, mounting below system floors and on support systems. Tool-free joint mounting with PLM SI joint connector. Only approved pre-terminated fittings may be used. The cover is snapped on without tools, allowing rapid inspection and retroassignment. Offset cover mounting for continuous equipotential bonding of the entire duct section.

Dimensions



Installation duct with PYROLINE® Rapid PLM fire protection mesh, duct height 40 mm

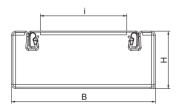






	Dim.	Dim.		Dim.					
	В	Н	Dim. i	L		Pa	ack	Weight	
Туре	mm	mm	mm	mm	Colour	m		kg/100 m	Item no.
PLM D 0410 FS	100	40	62	2000	-	2		_	7218004
PLM D 0410 RW	100	40	62	2000	Pure white	2		_	7218006


Metal installation duct with intumescent fire protection mesh for fireproof routing of cables. Classified as an installation duct El30, El60 and El90 according to EN 13501-2, tested according to EN 1366-5. The duct prevents the fire spread for the classified period of time, offering protection against the effects of a cable fire. Suitable for direct wall and ceiling mounting, mounting below system floors and on support systems. Tool-free joint mounting with PLM SI joint connector. Only approved pre-terminated fittings may be used. The cover is snapped on without tools, allowing rapid inspection and retroassignment. Offset cover mounting for continuous equipotential bonding of the entire duct section.





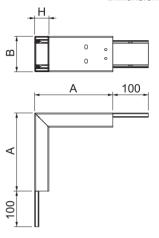
External corner, duct height 40 mm

Туре	Colour	Α	Dim. B mm			Weight kg/100 pc.	Item no.
PLM EC 0410 FS	_	220	100	40	1	135.000	7218038
PLM EC 0410 RW	Pure white	220	100	40	1	135.000	7218040



External corner with intumescent fire protection mesh for PYROLINE® Rapid PLM installation duct. Suitable for direct wall and ceiling mounting, mounting below system floors and on support systems. Tool-free joint mounting with PLM SI joint connector. The cover is snapped on without tools, allowing rapid inspection and retroassignment. The cover overhang allows offset cover mounting for continuous equipotential bonding of the entire duct section.

Dimensions



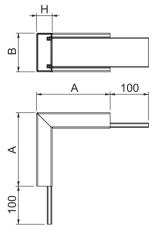


Internal corner, duct height 40 mm

Туре	Colour	A	Dim. B mm	Н		Weight kg/100 pc.	Item no.
PLM IC 0410 FS	_	190	100	40	1	116.000	7218050
PLM IC 0410 RW	Pure white	190	100	40	1	116.000	7218052



Internal corner with intumescent fire protection mesh for PYROLINE® Rapid PLM installation duct. Suitable for direct wall and ceiling mounting, mounting below system floors and on support systems. Tool-free joint mounting with PLM SI joint connector. The cover is snapped on without tools, allowing rapid inspection and retroassignment. The cover overhang allows offset cover mounting for continuous equipotential bonding of the entire duct section.



PYROLINE Rapid PLM metal duct, duct width 40 mm, duct height 44 mm

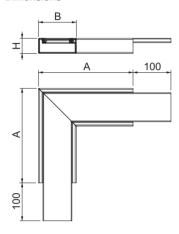
Flat angle, duct height 40 mm





Flat angle with intumescent fire protection mesh for PYROLINE® Rapid PLM installation duct. Suitable for direct wall and ceiling mounting, mounting below system floors and on support systems. Tool-free joint mounting with PLM SI joint connector. The cover is snapped on without tools, allowing rapid inspection and retroassignment. The cover overhang allows offset cover mounting for continuous equipotential bonding of the entire duct section.

Dimensions



T branch piece, duct height 40 mm

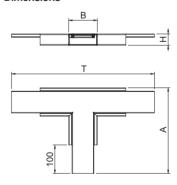


St FS P



Туре		A	В		Т		Weight kg/100 pc.	Item no.
PLM TB 0410 FS	_	300	100	40	500	1	_	7218074
PLM TB 0410 RW	Pure white	300	100	40	500	1	_	7218076


T branch piece with intumescent fire protection mesh for PYROLINE® Rapid PLM installation duct. Suitable for direct wall and ceiling mounting, mounting below system floors and on support systems. Tool-free joint mounting with PLM SI joint connector. The cover is snapped on without tools, allowing rapid inspection and retroassignment. The cover overhang allows offset cover mounting for continuous equipotential bonding of the entire duct section.





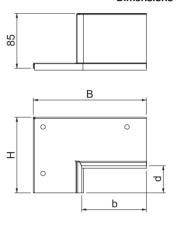
Wall connection set, 2-sided, for corner mounting, duct height 40 mm

Туре	Colour	В	Dim. H mm	b	d		Weight kg/100 pc.	Item no.
PLM CC 0410 FS	-	175	117	100	42	1	41.920	7218134
PLM CC 0410 RW	Pure white	175	117	100	42	1	41.920	7218136



Wall connection collar, 2-sided, with integrated seal for PYROLINE® Rapid PLM installation duct. For mounting in the area of wall and ceiling connections as well as wall penetrations in room corners. Set consisting of 2 opposing components, suitable for ceiling or wall mounting of the installation duct.

Dimensions



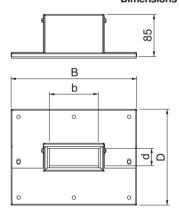


Wall connection collar, 4-sided, duct height 40 mm

Туре	Colour	В	Dim. b mm	D	d		Weight kg/100 pc.	Item no.
PLM WC 0410 FS	_	252	100	192	40	1	55.300	7218122
PLM WC 0410 RW	Pure white	252	100	192	40	1	55.300	7218124



Wall connection collar, 4-sided, with integrated seal for PYROLINE® Rapid PLM installation duct. For mounting in the area of wall and ceiling connections as well as wall penetrations. Can also be used as 3-sided wall connection collar for direct wall or ceiling mounting of the duct.



PYROLINE Rapid PLM metal duct, duct width 40 mm, duct height 44 mm

End piece, duct height 40 mm

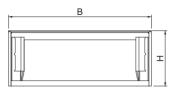




		Dim. B	Dim. H	Pack	Weight	
Туре	Colour	mm	mm	Piece	kg/100 pc.	Item no.
PLM EP 0410 FS	_	105	41	1	5.550	7218086
PLM EP 0410 RW	Pure white	105	41	1	5.550	7218088

End piece with intumescent fire protection mesh to close the PYROLINE® Rapid PLM installation duct.

Dimensions





Foam seal, duct height 40 mm



	Dim. B	Dim. H	Pack	Weight	
Туре	mm	mm		kg/100 pc.	Item no.
PLM CO 0410	100	40	1	0.310	7218158

Flexibly adjustable foam seal for PYROLINE® Rapid PLM installation duct to seal cable bundles or cables with a large external diameter for cable exits from the installation duct. The surface must be additionally sealed with the ASX ablation coating.

Dimensions



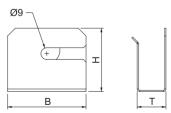
Pressure clip for wall mounting, duct height 40 mm





	Dim.	Dim.	Dim.			
	В	Н	T	Pack	Weight	
Туре	mm	mm	mm	Piece	kg/100 pc.	Item no.
PLM WB 0410 FS	60	49	22	10	4.600	7218152

Installation aid against cables falling out for wall mounting of the PLM D 0410 installation duct.





Pressure clip for ceiling mounting, duct height 40 mm

		Dim. H		Dim. b	Pack	Weight	
Туре	mm	mm	mm	mm	Piece	kg/100 pc.	Item no.
PLM CB 0410 FS	44	22	40	40	10	2.800	7218146

Installation aid against cables falling out for ceiling mounting of the PLM D 0410 installation duct.



Dimensions Ø20 b T B

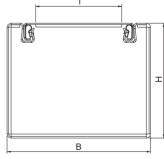
PYROLINE LKM metallic duct, duct height 80



Installation duct with PYROLINE® Rapid PLM fire protection mesh, duct height 80 mm


_	В		Dim. i	_			Weight	
Туре	mm	mm	mm	mm	Colour	m	kg/100 m	Item no.
PLM D 0810 FS	100	80	62	2000	-	2	_	7218008
PLM D 0810 RW	100	80	62	2000	Pure white	2	_	7218010

Metal installation duct with intumescent fire protection mesh for fireproof routing of cables. Classified as an installation duct El30, El60 and El90 according to EN 13501-2, tested according to EN 1366-5. The duct prevents the fire spread for the classified period of time, offering protection against the effects of a cable fire. Suitable for direct wall and ceiling mounting, mounting below system floors and on support systems. Tool-free joint mounting with PLM SI joint connector. Only approved pre-terminated fittings may be used. The cover is snapped on without tools, allowing rapid inspection and retroassignment. Offset cover mounting for continuous equipotential bonding of the entire duct section.



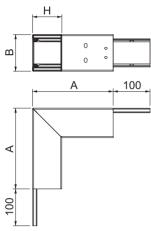
External corner, duct height 80 mm





External corner with intumescent fire protection mesh for PYROLINE® Rapid PLM installation duct. Suitable for direct wall and ceiling mounting, mounting below system floors and on support systems. Tool-free joint mounting with PLM SI joint connector. The cover is snapped on without tools, allowing rapid inspection and retroassignment. The cover overhang allows offset cover mounting for continuous equipotential bonding of the entire duct section.

Dimensions



Internal corner, duct height 80 mm

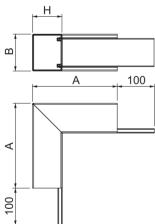


St FS P



			Dim. B		Pack	Weight	
Туре	Colour	mm	mm	mm	Piece	kg/100 pc.	Item no.
PLM IC 0810 FS	-	230	100	80	1	156.000	7218054
PLM IC 0810 RW	Pure white	230	100	80	1	156.000	7218056

Internal corner with intumescent fire protection mesh for PYROLINE® Rapid PLM installation duct. Suitable for direct wall and ceiling mounting, mounting below system floors and on support systems. Tool-free joint mounting with PLM SI joint connector. The cover is snapped on without tools, allowing rapid inspection and retroassignment. The cover overhang allows offset cover mounting for continuous equipotential bonding of the entire duct section.





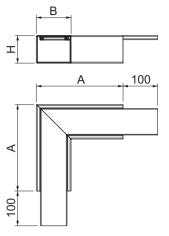
Flat angle, duct height 80 mm

Туре	Colour	A	Dim. B mm	Н		Weight kg/100 pc.	Item no.
PLM FA 0810 FS	-	250	100	80	1	_	7218066
PLM FA 0810 RW	Pure white	250	100	80	1	_	7218068



Flat angle with intumescent fire protection mesh for PYROLINE® Rapid PLM installation duct. Suitable for direct wall and ceiling mounting, mounting below system floors and on support systems. Tool-free joint mounting with PLM SI joint connector. The cover is snapped on without tools, allowing rapid inspection and retroassignment. The cover overhang allows offset cover mounting for continuous equipotential bonding of the entire duct section.

Dimensions



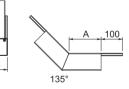
st FS P

Vertical bend, rising, duct height 80 mm

Туре	Colour	Α	Dim. B mm	Н		Weight kg/100 pc.	Item no.
PLM BR 0810 FS	-	150	100	80	1	138.000	7218114
PLM BR 0810 RW	Pure white	150	100	80	1	_	7218116




45° vertical bend, rising version, with intumescent fire protection mesh for PYROLINE® Rapid PLM installation duct. Suitable for direct wall and ceiling mounting, mounting below system floors and on support systems. Tool-free joint mounting with PLM SI joint connector. The cover is snapped on without tools, allowing rapid inspection and retroassignment. The cover overhang allows offset cover mounting for continuous equipotential bonding of the entire duct section.



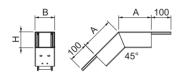
Vertical bend, falling, duct height 80 mm





45° vertical bend, falling version, with intumescent fire protection mesh for PYROLINE® Rapid PLM installation duct. Suitable for direct wall and ceiling mounting, mounting below system floors and on support systems. Tool-free joint mounting with PLM SI joint connector. The cover is snapped on without tools, allowing rapid inspection and retroassignment. The cover overhang allows offset cover mounting for continuous equipotential bonding of the entire duct section.

Dimensions



T branch piece, duct height 80 mm

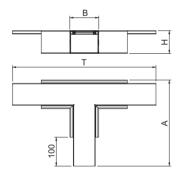


St FS P



			Dim. B				weight	
Туре	Colour	mm	mm	mm	mm	Pied	e kg/100 pc.	Item no.
PLM TB 0810 FS	_	300	100	80	500	1	_	7218078
PLM TB 0810 RW	Pure white	300	100	80	500	1	_	7218080


T branch piece with intumescent fire protection mesh for PYROLINE® Rapid PLM installation duct. Suitable for direct wall and ceiling mounting, mounting below system floors and on support systems. Tool-free joint mounting with PLM SI joint connector. The cover is snapped on without tools, allowing rapid inspection and retroassignment. The cover overhang allows offset cover mounting for continuous equipotential bonding of the entire duct section.



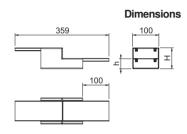


Reducer, straight, from 80 mm to 40 mm duct height

		Dim. H	Dim. h	Pack	Weight	
Туре	Colour	mm	mm	Piece	kg/100 pc.	Item no.
PLM RP 0810 FS	-	80	40	1	_	7218098
PLM RP 0810 RW	Pure white	120	80	1	_	7218100




Reducer with intumescent fire protection mesh for symmetrical reduction of straight duct sections from PLM D 0810 to PLM D 0410. Suitable for direct wall and ceiling mounting, mounting below system floors and on support systems. Tool-free joint mounting with PLM SI joint connector. The cover is snapped on without tools, allowing rapid inspection and retroassignment. The cover overhang allows offset cover mounting for continuous equipotential bonding of the entire duct section.



st FS P

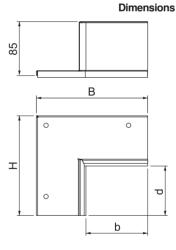
Wall connection set, double-sided, for corner mounting, duct height 80 mm

Туре	Colour	В	Dim. H mm	b			Weight kg/100 pc.	Item no.
PLM CC 0810 FS	_	175	157	100	82	1	49.780	7218138
PLM CC 0810 RW	Pure white	175	157	100	82	1	49.780	7218140



Wall connection collar, 2-sided, with integrated seal for PYROLINE® Rapid PLM installation duct. For mounting in the area of wall and ceiling connections as well as wall penetrations in room corners. Set consisting of 2 opposing components, suitable for ceiling or wall mounting of the installation duct.

_. .



Wall connection collar, 4-sided, duct height 80 mm

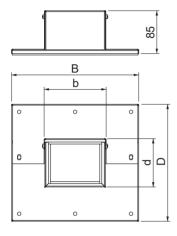




			Dim. b			Pack	Weight	
Туре	Colour	mm	mm	mm	mm	Piece	kg/100 pc.	Item no.
PLM WC 0810 FS	-	252	100	232	80	1	65.300	7218126
PLM WC 0810 RW	Pure white	252	100	232	80	1	64.300	7218128

Wall connection collar, 4-sided, with integrated seal for PYROLINE® Rapid PLM installation duct. For mounting in the area of wall and ceiling connections as well as wall penetrations. Can also be used as 3-sided wall connection collar for direct wall or ceiling mounting of the duct.

Dimensions



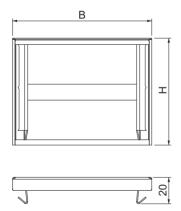
End piece, duct height 80 mm





Туре	Colour	Dim. B mm			Weight kg/100 pc.	Item no.
PLM EP 0810 FS	_	105	81	1	10.840	7218090
PLM EP 0810 RW	Pure white	105	81	1	10.840	7218092

End piece with intumescent fire protection mesh to close the PYROLINE® Rapid PLM installation duct.



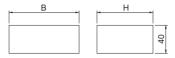
Foam seal, duct height 80 mm

	Dim.	Dim.			
	В	Н	Pack	Weight	
Type	mm	mm	Piece	kg/100 pc.	Item no.
PLM CO 0810	100	80	1	0.482	7218160





Dimensions



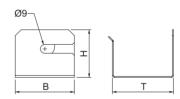
St FS

Pressure clip for wall mounting, duct height 80 mm

	Dim.	Dim.	Dim.			
	В	Н	Τ	Pack	Weight	
Туре	mm	mm	mm	Piece	kg/100 pc.	Item no.
PLM WB 0810 FS	60	49	62	10	6.400	7218154

Installation aid against cables falling out during wall mounting of the PLM D 0810 installation duct.





Pressure clip for ceiling mounting, duct height 80 mm





		Dim. H		Dim. b	Pack	Weight	
Туре	mm	mm	mm	mm	Piece	kg/100 pc.	Item no.
PLM CB 0810 FS	44	62	45	40	10	9.300	7218148

Installation aid against cables falling out during ceiling mounting of the PLM D 0810 installation duct.

В

PYROLINE LKM metallic duct, duct height 120

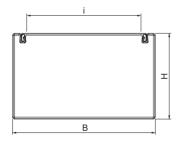
Installation duct with PYROLINE® Rapid PLM fire protection mesh, duct height 120 mm





	Dim. B	Dim. H	Dim. i	Dim. L		Pac	Weight	
Туре	mm	mm	mm	mm	Colour	m	kg/100 m	Item no.
PLM D 1220 FS	200	120	162	2000	_	2	—	7218012
PLM D 1220 RW	200	120	162	2000	Pure white	2	_	7218014

Metal installation duct with intumescent fire protection mesh for fireproof routing of cables. Classified as an installation duct El30, El60 and El90 according to EN 13501-2, tested according to EN 1366-5. The duct prevents the fire spread for the classified period of time, offering protection against the effects of a cable fire. Suitable for direct wall and ceiling mounting, mounting below system floors and on support systems. Tool-free joint mounting with PLM SI joint connector. Only approved pre-terminated fittings may be used. The cover is snapped on without tools, allowing rapid inspection and retroassignment. Offset cover mounting for continuous equipotential bonding of the entire duct section.





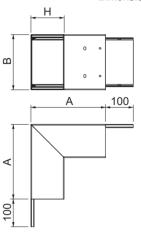
External corner, duct height 120 mm

Туре		Α	Dim. B mm	Н		Weight kg/100 pc.	Item no.
PLM EC 1220 FS	_	270	200	120	1	300.000	7218046
PLM EC 1220 RW	Pure white	270	200	120	1	300.000	7218048



External corner with intumescent fire protection mesh for PYROLINE® Rapid PLM installation duct. Suitable for direct wall and ceiling mounting, mounting below system floors and on support systems. Tool-free joint mounting with PLM SI joint connector. The cover is snapped on without tools, allowing rapid inspection and retroassignment. The cover overhang allows offset cover mounting for continuous equipotential bonding of the entire duct section.

Dimensions



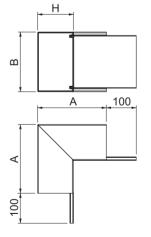


Internal corner, duct height 120 mm

Type	Colour		Dim. B	Н		Weight kg/100 pc.	Item no
**					1 1606		
PLM IC 1220 FS	-	230	200	120	1	246.000	7218058
PLM IC 1220 RW	Pure white	230	200	120	1	246.000	7218060



Internal corner with intumescent fire protection mesh for PYROLINE® Rapid PLM installation duct. Suitable for direct wall and ceiling mounting, mounting below system floors and on support systems. Tool-free joint mounting with PLM SI joint connector. The cover is snapped on without tools, allowing rapid inspection and retroassignment. The cover overhang allows offset cover mounting for continuous equipotential bonding of the entire duct section.



Flat angle, duct height 120 mm

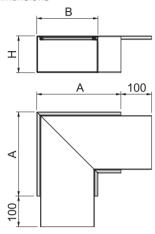




Туре	Colour	A	Dim. B mm	Н		Weight kg/100 pc.	Item no.
PLM FA 1220 FS	_	275	200	120	1	_	7218070
PLM FA 1220 RW	Pure white	275	200	120	1	_	7218072

Flat angle with intumescent fire protection mesh for PYROLINE® Rapid PLM installation duct. Suitable for direct wall and ceiling mounting, mounting below system floors and on support systems. Tool-free joint mounting with PLM SI joint connector. The cover is snapped on without tools, allowing rapid inspection and retroassignment. The cover overhang allows offset cover mounting for continuous equipotential bonding of the entire duct section.

Dimensions



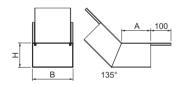
Vertical bend, rising, duct height 120 mm





Туре	Colour	Α	Dim. B mm	Н		Weight kg/100 pc.	Item no.
PLM BR 1220 FS	-	142	200	120	1	242.000	7218118
PLM BR 1220 RW	Pure white	142	200	120	1	242.000	7218120


45° vertical bend, rising version, with intumescent fire protection mesh for PYROLINE® Rapid PLM installation duct. Suitable for direct wall and ceiling mounting, mounting below system floors and on support systems. Tool-free joint mounting with PLM SI joint connector. The cover is snapped on without tools, allowing rapid inspection and retroassignment. The cover overhang allows offset cover mounting for continuous equipotential bonding of the entire duct section.





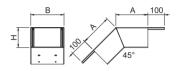
Vertical bend, falling, duct height 120 mm

Type	Colour	Α	Dim. B mm	Н		Weight e kg/100 pc.	Item no.
PLM BF 1220 FS	_	190	200	120	1	243.000	7218110
PLM BF 1220 RW	Pure white	190	200	120	1	243.000	7218112



45° vertical bend, falling version, with intumescent fire protection mesh for PYROLINE® Rapid PLM installation duct. Suitable for direct wall and ceiling mounting, mounting below system floors and on support systems. Tool-free joint mounting with PLM SI joint connector. The cover is snapped on without tools, allowing rapid inspection and retroassignment. The cover overhang allows offset cover mounting for continuous equipotential bonding of the entire duct section.

Dimensions



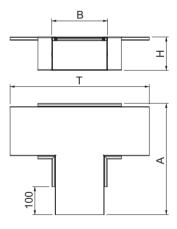
st FS P

T branch piece, duct height 120 mm

			Dim. B			Pack	Weight	
Type	Colour	mm	mm	mm	mm	Piece	kg/100 pc.	Item no.
PLM TB 1220 FS	-	400	200	120	600	1	_	7218082
PLM TB 1220 RW	Pure white	400	200	120	600	1	_	7218084



T branch piece with intumescent fire protection mesh for PYROLINE® Rapid PLM installation duct. Suitable for direct wall and ceiling mounting, mounting below system floors and on support systems. Tool-free joint mounting with PLM SI joint connector. The cover is snapped on without tools, allowing rapid inspection and retroassignment. The cover overhang allows offset cover mounting for continuous equipotential bonding of the entire duct section.



Reducer, straight, from 120 mm to 80 mm duct height

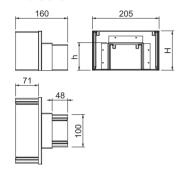




Туре	Colour	Dim. H mm	h		Weight kg/100 pc.	Item no.
PLM RP 1220 FS	_	120	80	1	_	7218102
PLM RP 1220 RW	Pure white	80	40	1	_	7218104

Reducer with intumescent fire protection mesh for symmetrical reduction of straight duct sections from PLM D 1220 to PLM D 0810. Suitable for direct wall and ceiling mounting, mounting below system floors and on support systems. Tool-free joint mounting with PLM SI joint connector. The cover is snapped on without tools, allowing rapid inspection and retroassignment. The cover overhang allows offset cover mounting for continuous equipotential bonding of the entire duct section.

Dimensions



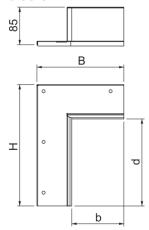
Wall connection set, double-sided, for corner mounting, duct height 120 mm





Туре		В	b	Dim. H mm	d		Weight e kg/100 pc.	Item no.
PLM CC 1220 FS	-	275	200	197	122	1	77.160	7218142
PLM CC 1220 RW	Pure white	275	200	197	122	1	77.160	7218144

Wall connection collar, 2-sided, with integrated seal for PYROLINE® Rapid PLM installation duct. For mounting in the area of wall and ceiling connections as well as wall penetrations in room corners. Set consisting of 2 opposing components, suitable for ceiling or wall mounting of the installation duct.





Wall connection collar, 4-sided, duct height 120 mm

Туре	Colour	В	Dim. b mm	D	d		Weight kg/100 pc.	Item no.
PLM WC 1220 FS	-	352	200	272	120	1	94.600	7218130
PLM WC 1220 RW	Pure white	352	200	272	120	1	94.600	7218132



Wall connection collar, 4-sided, with integrated seal for PYROLINE® Rapid PLM installation duct. For mounting in the area of wall and ceiling connections as well as wall penetrations. Can also be used as 3-sided wall connection collar for direct wall or ceiling mounting of the duct.

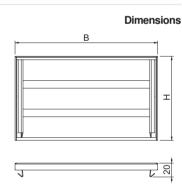
St FS P

End piece, duct height 120 mm

		Dim.	Dim.			
		В	Н	Pack	Weight	
Туре	Colour	mm	mm	Piece	kg/100 pc.	Item no.
PLM EP 1220 FS	-	205	121	1	25.670	7218094
PLM EP 1220 RW	Pure white	205	121	1	25.670	7218096



End piece with intumescent fire protection mesh to close the PYROLINE® Rapid PLM installation duct.



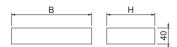
Foam seal, duct height 120 mm



	Dim. B	Dim. H	Pack	Weight	
Type	mm	mm	Piece	kg/100 pc.	Item no.
PLM CO 1220	200	120	1	1.240	7218162

Flexibly adjustable foam seal for PYROLINE® Rapid PLM installation duct to seal cable bundles or cables with a large external diameter for cable exits from the installation duct. The surface must be additionally sealed with the ASX ablation coating.

Dimensions



Pressure clip for wall mounting, duct height 120 mm

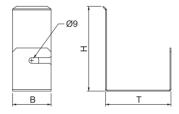






	Dim. B	Dim. H	Dim. T	Pac	Weight	
Туре	mm	mm	mm		e kg/100 pc.	Item no.
PLM WB 1220 FS	60	132	102	10	20.000	7218156

Installation aid against cables falling out during wall mounting of the PLM D 1220 installation duct.



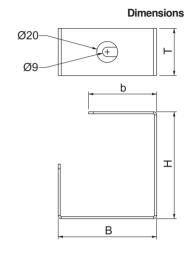
St FS

Pressure clip for ceiling mounting, duct height 120 mm

	Dim. B		Dim. T	—	Pack	Weight	
Туре	mm	mm	mm	mm	Piece	kg/100 pc.	Item no.
PLM CB 1220 FS	94	102	45	65	10	20.000	7218150



Installation aid against cables falling out during ceiling mounting of the PLM D 1220 installation duct.



Accessories

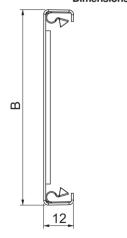
st FS P

Installation duct cover, duct width 100 mm

Туре	Colour	Dim. B mm		Weight kg/100 m	Item no
PLM LI 100 FS	-	76	2	—	7218020
PLM LI 100 RW	Pure white	/6	2	_	7218022



Cover for PYROLINE® Rapid PLM installation duct. Pre-mounted locking brackets for toolless mounting and continuous equipotential bonding. Additional locking brackets may be required for shortened covers. These are available separately.



Installation duct cover, duct width 200 mm

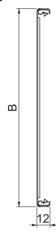




		Dim. B	Pa	ack	Weight	
Туре	Colour	mm	m		kg/100 m	Item no.
PLM LI 200 FS	_	176	2		_	7218024
PLM LI 200 RW	Pure white	176	2		_	7218026

Cover for PYROLINE® Rapid PLM installation duct. Pre-mounted locking brackets for toolless mounting and continuous equipotential bonding. Additional locking brackets may be required for shortened covers. These are available separately.

Dimensions



Support, duct width 100 mm

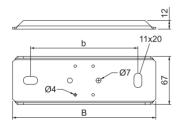




		Dim. B	Dim. b	Pack	Weight	
Туре	Colour	mm	mm	Piece	kg/100 pc.	Item no.
PLM SU 100 FS	-	200	150	5	32.000	7218164
PLM SU 100 RW	Pure white	200	150	5	32.000	7218166

Support for suspended mounting of the PYROLINE® Rapid PLM installation duct.

Suspension point for accepting two M10 threaded rods and suitable as a support at joints of ducts and fittings.





Support, duct width 200 mm

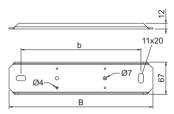
		Dim. B	Dim. b	Pack	Weight	
Туре	Colour	mm	mm	Piece	kg/100 pc.	Item no.
PLM SU 200 FS	_	300	250	5	48.000	7218168
PLM SU 200 RW	Pure white	300	250	5	48.000	7218170



Support for suspended mounting of the PYROLINE® Rapid PLM installation duct.

Suspension point for accepting two M10 threaded rods and suitable as a support at joints of ducts and fittings.







Joint connector, duct height 44 mm

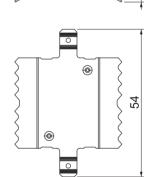
	Pack	Weight	
Туре	Piece	kg/100 pc.	Item no.
PLM SI 0404	5	0.270	7218027

Joint connector for toolless mounting of PYROLINE® Rapid PLM installation duct.



Dimensions

5



39

Joint connector set, duct height 40 mm

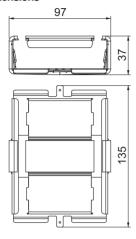




	Pack	Weight	
Туре	Piece	kg/100 pc.	Item no.
PLM SI 0410	1	22.000	7218028

Joint connector set, consisting of a connector for the duct base and cover support. With integrated seal for toolless connection of the PYROLINE® Rapid PLM installation duct and fittings. Allows continuous connection of the pro-

Dimensions



Joint connector set, duct height 80 mm

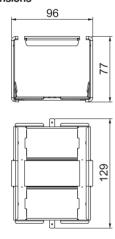






Туре		Weight kg/100 pc.	Item no.
PLM SI 0810	1	27.000	7218030

Joint connector set, consisting of a connector for the duct base and cover support. With integrated seal for toolless connection of the PYROLINE® Rapid PLM installation duct and fittings. Allows continuous connection of the protective conductors.



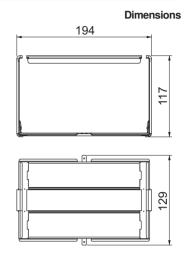


Joint connector set, duct height 120 mm

	Pack Weight
Туре	Piece kg/100 pc. Item no.
PLM SI 1220	1 42.000 7218032

Joint connector set, consisting of a connector for the duct base and cover support. With integrated seal for toolless connection of the PYROLINE® Rapid PLM installation duct and fittings. Allows continuous connection of the pro-






St FS

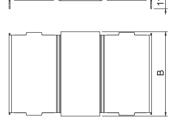
Dim. For duct width B Pack Weight Туре mm mm Piece kg/100 pc. Item no. PLM LS 100 100 5.500 7218034 65 PLM LS 200 200 165 14.000 7218036

For internal sealing in the area of cover joints and for mechanical cover support in the wall penetration area of the PYROLINE® Rapid PLM.









OBO Bettermann Holding GmbH & Co. KG

P.O. Box 1120 58694 Menden, Germany

Customer Service

Tel.:+49 23 73 89 - 17 00 Fax: +49 23 73 89 - 12 38 export@obo.de

www.obo-bettermann.com

Building Connections

